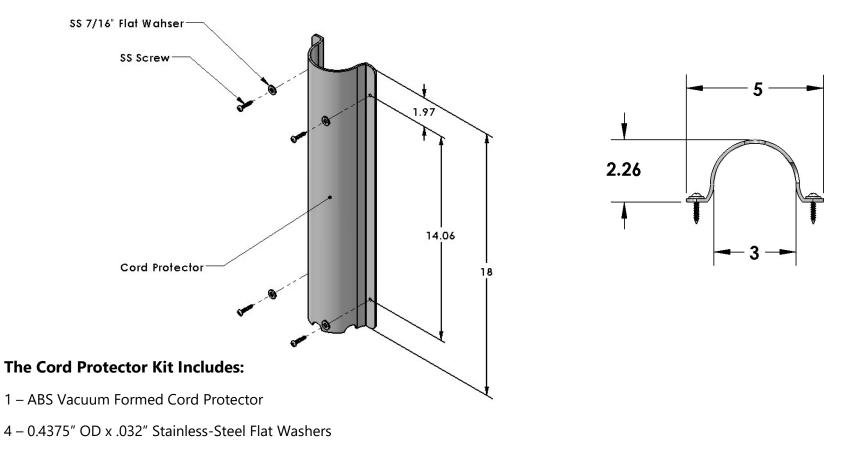


Cord Protector Installation Instructions

The Hog Hearth ABS Cord Protector is designed to protect the connector, conduit and power cable from external damage

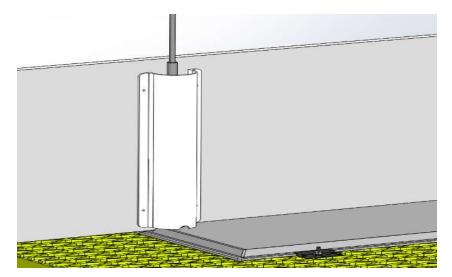


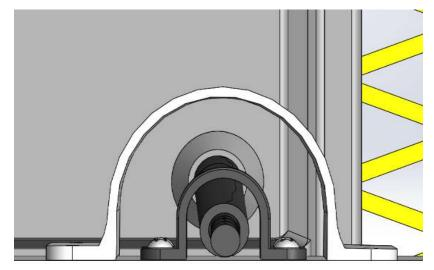
4 – 1/2" Pan Head Stainless Steel Screws

Contact Innovative Heating Technologies for further information / 1-800-725-9661 / Hoghearth@ihtech.ca

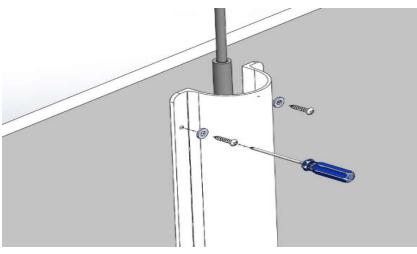
Innovative Heating

Installation Instructions





Step 1: Position cord protector over cable / conduit. Be sure to leave equal space on both sides of connector.



Step 2: Fasten the Cord Protector to the divider using supplied screws / washers.

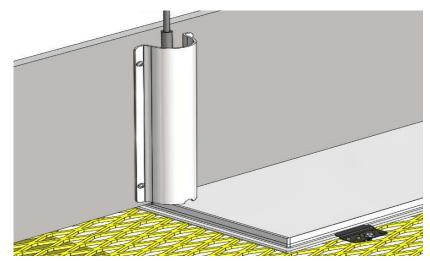


Image of cord protector properly installed

